content we have determined should be useful in understanding the relative reactivities of aldehydic and deoxyribonolactone abasic sites to strand cleavage.

Finally, since ¹⁷O NMR chemical shifts are sensitive to hydrogen bonding effects,^{7,8,12,13} we anticipate that ¹⁷O NMR spectroscopy can also be used as a probe of the accessibility of the abasic site to solvent molecules.

Acknowledgment. This research was supported by NIH GM-34572 to J.A.G., NIH GM-34573 to J.A.G. and P.H.B., and by grants from the State of Connecticut, Department of Higher Education, and Bristol-Myers to P.H.B.

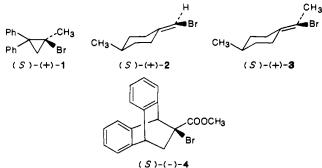
Mechanism of Grignard Reagent Formation. The Surface Nature of the Reaction¹

H. M. Walborsky* and Janusz Rachon²

Dittmer Laboratory of Chemistry Florida State University Tallahassee, Florida 32306 Received August 12, 1988

There is a general agreement that the formation of Grignard reagents involve the intermediacy of free radicals.³⁻⁵ The question of whether these radicals are adsorbed on the magnesium surface or diffuse freely in solution has recently been raised by a group of workers⁶ who analyze a mechanism ("D-Model") in which the radicals "diffuse freely in solution at all times". The data for the formation of Grignard reagents from primary alkyl halides was shown to be consistent with this D model, but herein we show that extrapolation to other substrates may be misleading.

Twenty-seven years ago,⁴ it was demonstrated that the reaction of chiral (S)-(+)-1-bromo-1-methyl-2,2-diphenylcyclopropane (1)



with magnesium powder resulted in the formation of a chiral Grignard reagent which had an optical purity of ca. 12%. It was suggested at the time and later substantiated⁷ that the partial racemization observed occurred at the Grignard formation step due to the formation of the 1-methyl-2,2-diphenylcyclopropyl σ radical intermediate. When this same radical is generated in solution from a variety of chiral precursors, the resultant products are always racemic,⁸ an expected result in view of K. U. Ingold's⁹

Table I. Reaction of Magnesium in Methanol-O-d with R-Br To Yield R-D

R-Br	yield, % R-H + R-D	yield, % R-D	optical purity, %	retentn of configurtn, %
1	87	100 ^b	23	72
3 ^a	70	93 ^{b,c}	60	80
4 ^a	94	95 ^d	11	4 4°

^a The syntheses of these compounds will be reported elsewhere. ^b Determined by using mass spectroscopic analysis, by Prof. Roy King, University of Florida. 'Minimum value. d Determined by NMR, minimum value. "Overall inversion as expected, see: Annino, R.; Erickson, R. E.; Michalovic, J.; McKay, B. J. Am. Chem. Soc. 1966, 88, 4424.

finding that the rate of inversion of the 1-methylcyclopropyl σ radical is on the order of 10¹¹ s⁻¹ at 71 °C. Only the surface nature of the Grignard formation reaction provides a reasonable explanation for this chirality and for the observation that (S)-(+)-4methylcyclohexylidenebromomethane (2) forms a Grignard reagent which is 47% optically pure.¹⁰ Here again, the vinyl σ radical intermediate is reported¹¹ to invert its configuration between $10^8 - 10^{10} \text{ s}^{-1}$ at -170 °C.

We now wish to report further results of our study designed to help answer the question of whether or not radicals formed during Grignard formation "diffuse freely in solution at all times". It was decided that methanol-O-d would be the solvent of choice since, if the radicals left the surface of the magnesium, then the reactive σ radicals formed from the chiral bromides 1, 3, and 4 would react with the solvent to abstract a hydrogen atom from the methyl group¹² to yield R-H. If, on the other hand, it was the Grignard reagent that left the surface then it would be quenched by the methanol-O-d to give deuterated product R-D. In order to keep the magnesium surface clean and free of magnesium methoxide a continuous stream of carbon dioxide was passed through the reaction mixture¹³ to form methyl magnesium carbonate which is soluble in methanol. The reaction of mag-

> $Mg + CH_3OD \rightarrow CH_3OMgD$ (1)

 $CH_3OMg-D + CH_3OD \rightarrow (CH_3O)_2Mg + D_2$ (2)

$$(CH_3O)_2Mg + 2CO_2 \rightarrow (CH_3OCO_2)_2Mg$$
 (3)

nesium with methanol also produces D₂ which could perhaps reduce the alkyl halide. To check this possibility a reaction was carried out so that a stream of hydrogen as well as the CO₂ was passed through the reaction mixture. The product obtained did not contain any R-H. Finally, consideration was given to the possibility that hydridomagnesium methoxide might be a transient reducing agent.¹⁴ To this end we prepared¹⁵ MgH₂ and to it added a solution of 1 dissolved in methanol. The starting material 1 was recovered unchanged in 98% yield. Thus, we feel confident that we are observing the usual Grignard formation reaction.

As one can see from Table I the yields of R-D are almost quantitative, and the optical purities decrease with decreasing s-character of the orbital involved, 3 > 1 > 4. Of significance is the observation that 4, which would give rise to a planar π radical delocalized by an adjacent carbomethoxy group, still yields a product with 11% optical purity. This speaks strongly for an adsorbed radical on the surface of magnesium as does the fact that the rapidly inverting σ radicals 1 and 3 also retain a large

⁽¹⁾ This work was supported by a grant (CHE 8503227) from the National Science Foundation. A NATO Travel Grant (517/87) to one of us (H.M.W.) is also appreciated.

⁽²⁾ Visiting Professor from the Institute of Organic Chemistry, Technical University, Gdansk, Poland.

⁽³⁾ Gomberg, M.; Bachmann, W. E. J. Am. Chem. Soc. 1927, 49, 236. (3) Gomberg, M.; Bachmann, W. E. J. Am. Chem. Soc. 1927, 49, 236. Kharasch, M. S.; Reinmuth, C. Grignard Reactions of Nonmetallic Sub-stances; Prentice-Hall, Inc.; 1954. Bryce-Smith, D.; Cox, G. F. J. Chem. Soc. 1958, 1050. Anteunis, M.; Van Schook, J. Bull. Soc. Chim. Belg. 1963, 72, 1959. 787. Ruchhardt, C.; Trautwein, H. Chem. Ber. 1962, 95, 1197. Grovenstein,

E.; Cottingham, A. B.; Gelbaum, L. T. J. Org. Chem. 1978, 43, 333 (4) Walborsky, H. M.; Young, A. E. J. Am. Chem. Soc. 1961, 83, 2595.

Walborsky, H. M. Record Chem. Prog. 1962, 23, 75 (5) Grotveld, H. H.; Blomberg, C.; Bickelhaupt, F. Tetrahedron Lett. 1971,

¹⁹⁹⁹ (6) Garst, J. F.; Deutsch, J. E.; Whitesides, G. M. J. Am. Chem. Soc. 1986,

^{108, 2490.}

 ⁽⁷⁾ Walborsky, H. M.; Young, A. E. J. Am. Chem. Soc. 1964, 86, 3288.
 Walborsky, H. M.; Aronoff, M. S. J. Organomet. Chem. 1973, 51, 31.

⁽⁸⁾ For a review of the cyclopropyl radical, see: Walborsky, H. M. Tet-rahedron 1981, 37, 1626. Boche, G.; Walborsky, H. M. Chemistry of the Cyclopropyl Group; Rappoport, Z., Ed.; John Wiley & Sons: New York, 1987; Part 1, Chapter 12, pp 702-808.

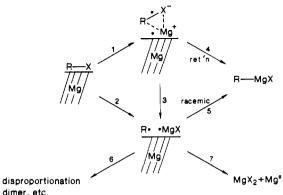
⁽⁹⁾ Johnson, L. J.; Ingold, K. U. J. Am. Chem. Soc. 1986, 108, 2343. (10) Walborsky, H. M.; Banks, R. B. Bull. Soc. Chim. Belg. 1980, 84, 849 and references cited therein.

⁽¹¹⁾ Fessenden, R. W.; Schuler, R. H. J. Chem. Phys. 1963, 39, 2147.
(12) (a) Benson, S. W. J. Chem. Ed. 1965, 42, 502. (b) Packer, J. E.;
House, D. B.; Rasburn, E. J. J. Chem. Soc. 1971, 13, 1574.

⁽¹³⁾ No carboxylic acids are formed under these conditions.(14) Firestone, R. A. Tetrahedron Lett. 1967, 27, 2629.

⁽¹⁵⁾ Ashby, E. C.; Kovar, R. A.; Kawakami, K. Inorg. Chem. 1970, 9, 317.

Scheme I. Proposed Mechanism for Grignard Formation



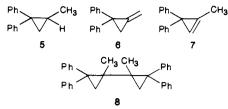
portion of their configuration. It should also be noted that Grignard formations in aprotic solvents give a similar result in that the retention of configuration of $2 (71\%)^{10} > 1 (59\%)^7 > 2$ -bromooctane (50%; racemization).¹⁶ This is consistent with the observation of Buske and Ford¹⁷ who report that *syn*- and anti-7-bromobenzonorbornadiene (the 7-benzonorbornadienyl radical is a σ -radical¹⁸) yield Grignard reagents with high retention of configuration.

As one might expect the more reactive σ radicals are adsorbed more strongly than π radicals on the magnesium surface. If there is no surface available and the radicals are produced in solution, then the result is complete loss of configuration. Thus, the tri*n*-butyltin hydride radical chain reductions of 1. 3. and 4 gave racemic products, and both syn- and anti-7-bromobenzonorbornadiene gave an identical mixture of deuterated product when reduced with tri-n-butyl deuteride. Since our early work⁷ others^{17,19-21} have also adopted the radical surface mechanism for Grignard formation which is depicted in Scheme I.

Electron transfer from the magnesium surface into the σ^* orbital of the carbon-halogen bond leads to a tightly held anion radical magnesium cation radical pair at the surface where magnesium insertion can occur to produce the Grignard reagent with retention of optical activity and configuration (pathways 1 and 4). If before magnesium insertion, the anion radical magnesium cation radical dissociates at the surface to the radical magnesious halide radical pair, this would, upon recombination, lead, mainly but not exclusively,²² to the formation of racemic Grignard reagent (pathways 3 and 5). This same radical pair could be formed directly by electron transfer from the surface to the carbon-halogen bond, and the proportion of anion radical magnesium cation formation (pathway 1, retention) vs radical pair formation (pathway 2, largely racemization) would, as ob-served, be halogen dependent.^{4,7,17} Support for the surface nature of the reaction can also be found in the kinetic analysis of the reaction by Molle, Bauer, and Dubois²¹ as well as in their XPS studies.²¹ The work of Vogler²³ and Whitesides²⁰ is also consistent with intermediate species such as a radical magnesious halide radical pair (pathway 2) or an anion radical magnesium cation radical adsorbed on the surface of magnesium (pathway 1).

100, 3163.

The highly reactive σ radicals will remain largely at the surface, and there they can dimerize or disproportionate (pathway 6) so that in the reaction of 1 in ether^{4,7} one observes the formation of 5, 6, 7, and 8. Of significance is the formation of 8 which is only



observed in surface^{4,7} or surface-like reactions²⁴ but never when the precursor radical is produced in solution.²⁵ Compounds 5, 6, and 7 are the result of disproportionation of the radical intermediate on the surface.⁷ However, some of the radicals leave the surface and react with solvent to form 5. Using ether- d_{10} as the solvent it was shown that 5 had 6% deuterium incorporated, and in THF- d_8 5 contained 28% deuterium.⁷ Ashby²⁶ has recently shown that in the reaction of 6-bromo-1-hexene with magnesium, at most, only 25% of the radicals leave the surface.²⁷ This demonstrates that even a stable π radical remains largely at the surface.

Thus, the evidence that the magnesium surface plays a major role in the Grignard formation reactions is conclusive and is not compatible with intermediate radicals that "diffuse freely in solution at all times".

Acknowledgment. Dr. J. E. Ollman provided some early experiments and also helped design the CO₂ experiments.

(27) This is a minimum value since it assumes 100% efficiency for the radical trapping reagent, DCPH.

Temporal Resolution of the Methylation Sequence of Vitamin B₁₂ Biosynthesis

A. Ian Scott,* Howard J. Williams, Neal J. Stolowich, Peter Karuso, and Mario D. Gonzalez

> Center for Biological NMR, Chemistry Department Texas A&M University, College Station, Texas 77843

Gerhard Müller,* Kersten Hlineny, Eleftherios Savvidis, Erich Schneider, Ute Traub-Eberhard, and Gertrud Wirth

> Institut für Organische Chemie, Biochemie und Isotopenforschung, Universität Stuttgart Azenbergstrasse 18, D-7000 Stuttgart 1 Federal Republic of Germany

Received October 11, 1988

Previous work from Texas, Stuttgart,^{1,2} and Cambridge³⁻⁵ has shown that in the overall conversion of uro'gen III to cobyrinic

⁽¹⁶⁾ Schwartz, A. M.; Johnson, J. R. J. Am. Chem. Soc. 1931, 53, 1063.

⁽¹⁷⁾ Schwartz, A. M., Johnson, J. K. J. Am. Chem. Soc. 1931, 55, 1063.
Porter, C. W. J. Am. Chem. Soc. 1935, 57, 1436.
(17) Buske, G. R.; Ford, W. T. J. Org. Chem. 1976, 41, 1998.
(18) Kawamura, T.; Sugiyama, Y.; Matsunaga, M.; Yonezawa, T. J. Am. Chem. Soc. 1975, 97, 1627.

⁽¹⁹⁾ Bodewitz, H. W. H. J.; Blomberg, C.; Bickelhaupt, F. Tetrahedron Lett. 1972, 28, 281; 1973, 29, 719; 1975, 31, 1053; 1975, 31, 2003.

⁽²⁰⁾ Rogers, R. J.; Mitchell, H. L.; Fujiwara, Y.; Whitesides, G. M. J. Org. Chem. 1974, 39, 857. Rogers, H. R.; Hill, C. L.; Fujiwara, Y.; Rogers, R. J.; Mitchell, H. L.; Whitesides, G. M. J. Am. Chem. Soc. 1980, 102, 217.

⁽²¹⁾ Molle, F.; Bauer, P.; Dubois, J. E. J. Org. Chem. 1982, 47, 4120. (22) Racemization of the radical occurs when it can rotate 180° before combining with magnesious halide. If the radical combines before rotation this would lead to some retention. Cage reactions have been shown to lead to some retention of configuration, see: Greene, F. D.; Berwick, M. A.; Stowell, J. C. J. Am. Chem. Soc. 1970, 92, 867. Walborsky, H. M.; Chen, J.-C. J. Am. Chem. Soc. 1971, 93, 671.
 (23) Vogler, E. A.; Stein, R. L.; Hayes, J. M. J. Am. Chem. Soc. 1978,

⁽²⁴⁾ Walborsky, H. M.; Banks, R. B.; Banks, M. L. A.; Duraisamy, M. (25) Walborsky, H. M.; Danks, K. D., Danks, M. D. A., Dulaishiy, M. Organometallics 1982, 1, 667. (25) Walborsky, H. M.; Chen, J.-C. J. Am. Chem. Soc. **1970**, *92*, 7573.

⁽²⁶⁾ Ashby, E. C.; Oswald, J. J. Org. Chem. 1988, 53, 6068.

⁽¹⁾ Scott, A. I.; Mackenzie, N. E.; Santander, P. J.; Fagerness, P. E.; Müller, G.; Schneider, E.; Sedlmeier, R.; Wörner, G. Bioorg. Chem. 1984, 12, 356.

⁽²⁾ Review: Scott, A. I. J. Heterocyclic Chemistry 1987, 24, Suppl. 9, S-75.

⁽³⁾ Uzar, H. C.; Battersby, A. R. J. Chem. Soc., Chem. Commun. 1982, 1204

Uzar, H. C.; Battersby, A. R. J. Chem. Soc., Chem. Commun. 1985, (4) 585